

Get Rugged Air and AC Power in a Single Transportable Unit!

Rugged, dependable, and easily transportable, the Vanair® Contractor provides you with 20 CFM of air power and 5kW of peak AC generator power for all your tough job site needs. Available with a control panel on the unit with two outlets or a remote mountable control panel for effortless and convenient accessibility

SPECIFICATIONS	
Engine	Kohler® 14 HP or Vanair® VNR680 20 HP
Compressor Type	Reciprocating
Generator Wattage	4.2kW Continuous 120V/240V
Maximum Rated PSI	150 PSI
CFM Rating	20 CFM
Air Storage Capacity	10 Gal., 30 Gal., or Skid
Drive System	Dual V-Belt
Fuel Capacity (Gal.)	Kohler® 14 HP - 1.9 Gal. Vanair® VNR680 20 HP - 11 Gal.

Contractor Unit Dimensions with fittings (In.): 51L x 18W x 22H - Skid Kohler® 14 HP 51L x 21W x 28H - 10 Gal. Kohler® 14 HP

51L x 21W x 28H - 10 Gal. Kohler® 14 HP 51L x 20W x 38H - 30 Gal. Kohler® 14 HP 48L x 21W x 25H - Skid Vanair® 20 HP 48L x 22W x 42H - 30 Gal. Vanair® 20HP



Dry Weight (Lbs.): 304-550 Depending on Platform



CONTRACTOR

PERFORMANCE/FEATURES

- · Auto Throttle Control on Air Compressor
- · Reliable and Easy Starting Engines
- Heavy Duty Belt Drive System for Anti-Vibration and Long Service Intervals
- Totally Self Contained, But Can Be Integrated with the Chassis for Maximum Versatility
- Integrated Lift Hook and Battery Tray
- Designed for Easy Maintenance and Fuel Efficiency
- · Powder Coated Sheet Metal
- · Galvannealed Steel

AIR COMPRESSORS

- · Reciprocating Compressor
- 20 CFM
- 150 PSI Maximum
- Cast Iron Air Pump with 3 Cylinder Head Design for Better Cooling

GENERATOR

- · 4.2kW Continuous @ 60 Hz
- Independent AC Power for Safe Multi-Functioning
- Brushless
- Smooth Wave Power with Minimal Distortion

ENGINE

- Kohler® 14 HP with 1.9 Gal. Fuel Tank
- Vanair® VNR680 20HP with 11 Gal. Fuel Tank
- Electric Start

AVAILABLE IN

• 10 Gal., 30 Gal., or Remote Tank

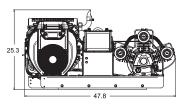
REMOTE CONTROL PANEL*

- Provides Ultimate User Convenience and Safety
- All Functions Accessible at Remote Panel - No Need to Jump In and Out of Vehicle to Control Function

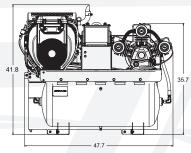
OPTIONS/ACCESSORIES

- Remote Condensation Drain
- · Cold Weather Kits
- Maintenance Kits
- · Remote Mounted Control Panel
- Slimline 11 Gal. Fuel Tank*
- · Remote Air Tank Options
- Electric Fuel Pump*
- Dry Cell Battery
- Hose Reels
- GFCI Outlet for Protection of 120V/240V*

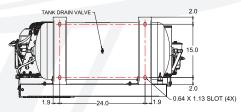
*Vanair® VNR680 20 HP Only



SKID MOUNT, 20 HP VERSION



30 GALLON, 20 HP VERSION



30 GALLON, 20 HP MOUNTING HOLES

Vanair® reserves the right to make changes in engineering, design, and specifications, add improvements, or discontinue manufacturing at any time, without notice or obligation. Vanair®, the Vanair® logo and MOBILE POWER SOLUTIONS® are registered trademarks or trademarks of Vanair®, a Lincoln Electric Company, Michigan City, IN, USA. © 2025 All Rights Reserved.

